

ZDAPB1







1x ZDSP 4.6

1x SOT Cable

1x ZDAISOT



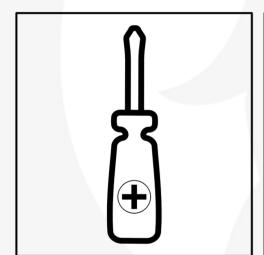
Installation Tools Required

Vehicle used for installation:*

BMW 3-Series 2005 - 2012 (E90) Basic Sound System

*Some differences may occur between different car and year models.


PH2 Screwdriver



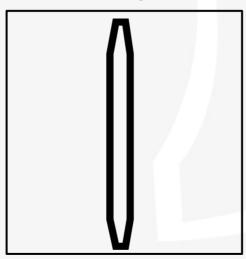
Small Flat Head Screwdriver



T20 Screwdriver

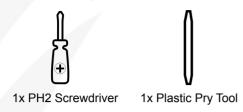


Plastic Pry Tool





Tools required:



1. OEM Stereo



3. Set the panel aside



2. Remove the AC Panel



4. Unscrew the two screws



Tools required:







1x Small Flat Head Screwdriver

1x SOT cable


5. Disconnect the connectors




6. OBS! If there is a fiber optic cable in the OEM connector, then that cable needs to be transferred to the new SOT cable.



7. Loosen the connector with a small flat head screwdriver




8. Connect the SOT cable



Tools required:




9. Connect the fiber optic cable to the SOT connector



11. Route ZDAISOT behind the panel



10. Connect ZDAISOT to SOT cable



12. Remove the panel under the glovebox



Tools required:





1x ZDA4.6

1x Computer

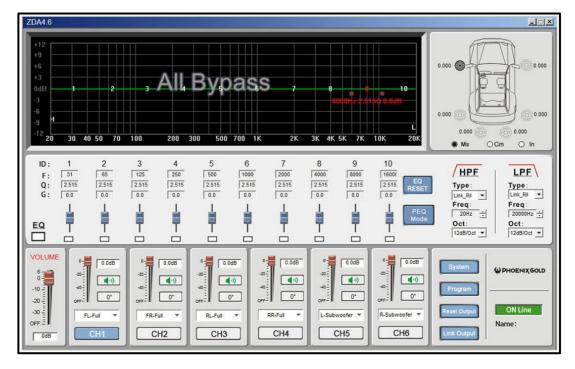
13. Route ZDAISOT to under the passenger seat or to the trunk



14. Physical install is now complete



15. Go to phoenixgold-eu.com/downloads/ and download the ZDA4.6 software and your Phoenix Gold sound curve



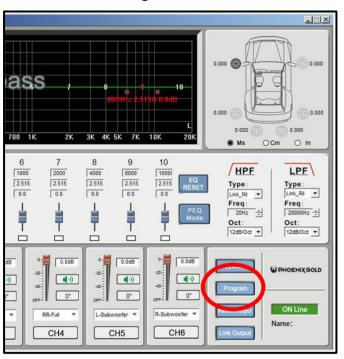
Software Installation 1

Tools required:

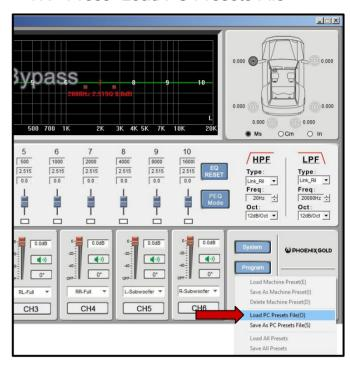


1x Computer

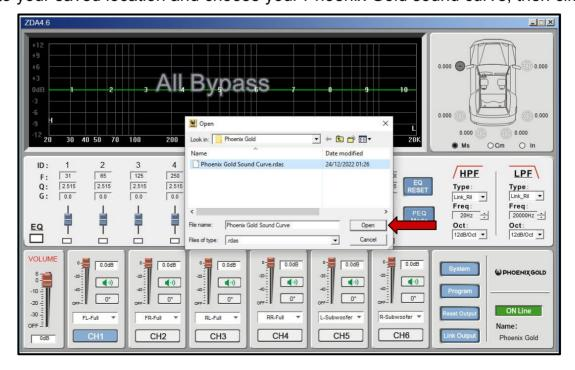
16. Press "Program"



17. Press "Load PC Presets File"



18. Go to your saved location and choose your Phoenix Gold sound curve, then click "Open"



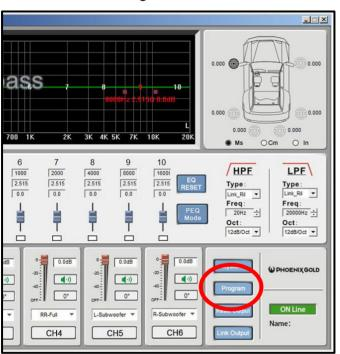
Software Installation 2

Tools required:

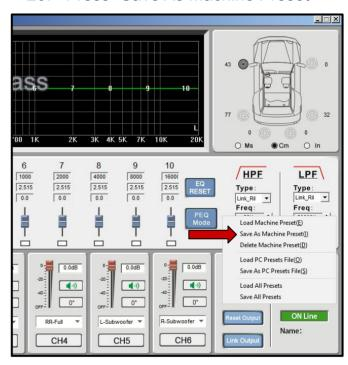


1x Computer

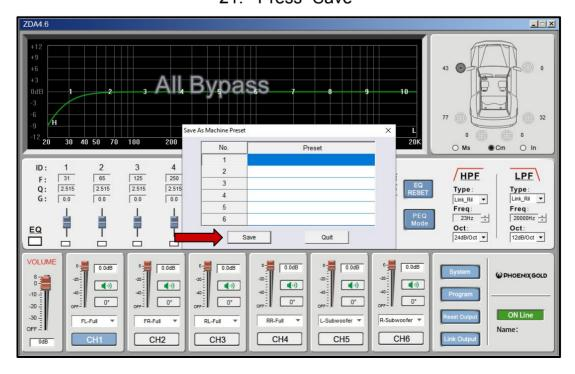
19. Press "Program"



20. Press "Save As Machine Preset"



21. Press "Save"



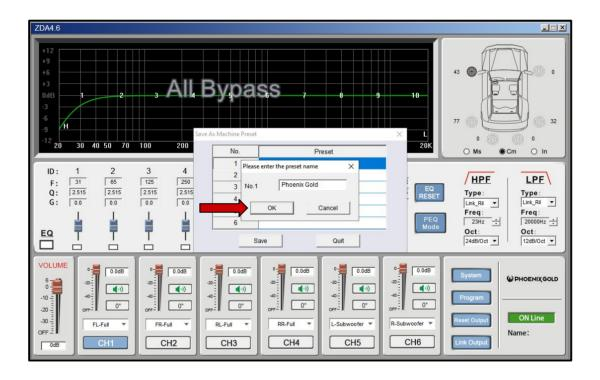
Software Installation 3

Tools required:



1x Computer

22. Press "OK". The sound curve is now installed and saved to the ZDA4.6.





On Behalf of the Phoenix Gold team, Thank you for choosing us!

Your installation is complete and we hope that your new upgraded system will bring you joy and happiness for many years to come when listening to your favorite music. As always, our goal is bringing you The Gold Standard in Sound.

